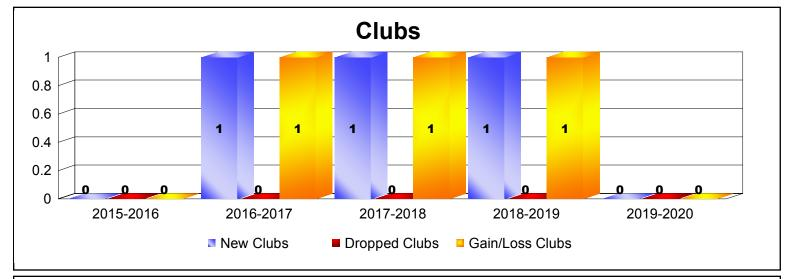
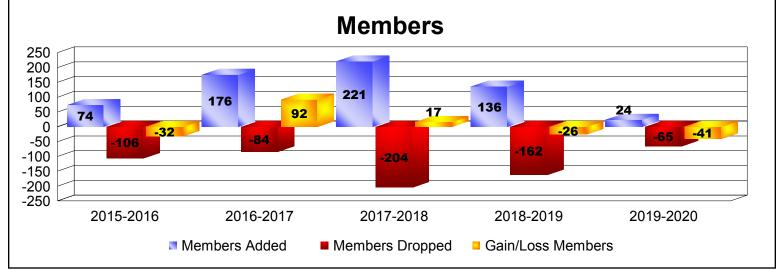
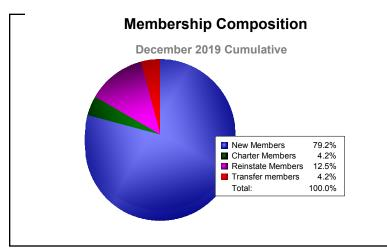
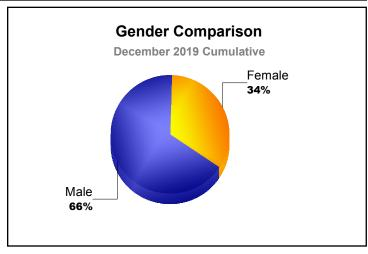
District 11 B1 As of December 2019 Cumulative

Year	New Clubs	Dropped Clubs	Gain/ Loss Clubs	New Members	Charter Members	Reinstate Members	Transfer Members	Total Member Added	Total Members Dropped	Gain/ Loss Members
2015-2016	0	0	0	62	4	2	6	74	-106	-32
2016-2017	1	0	1	100	71	4	1	176	-84	92
2017-2018	1	0	1	135	75	4	7	221	-204	17
2018-2019	1	0	1	103	24	3	6	136	-162	-26
2019-2020	0	0	0	19	1	3	1	24	-65	-41
Average	1	0	1	84	35	3	4	126	-124	2









MBR0065 Page 1 of 1 1/6/2020 4:35:24AM